e-ISSN:2829-6192, p-ISSN: 2829-6184 DOI: <u>3https://doi.org/10.38035/ijam.v1i2</u> Received: 10 October 2022, Revised: 28 October 2022, Publish: 23 November 2022 <u>https://creativecommons.org/licenses/by/4.0/</u>



# **Prevention Strategy of Chemotherapy-Induced Nausea and Vomiting (CINV) with Olanzapine: Alternative Option**

# Marizki Pondawinata<sup>\*</sup>

Department of Pharmacy, Faculty of Health Sciences, University of Adiwangsa Jambi, Jambi, Indonesia, email: <a href="mailto:mail

\*Corresponding Author E-mail: Marizki Pondawinata

**Abstract:** Chemotherapy-induced nausea and vomiting (CINV) is a major problem for patients who use chemotherapy and can lower the quality of life for many cancer patients. If the patient is continuing chemotherapy treatment, then the patient can be certain to experience CINV. Current CINV prevention strategies primarily use 5-hydroxytryptamine-3 receptor antagonists (5HT3-RAs), dexamethasone, and/or neurokinin-1 receptor antagonists (NK-1 RAs). However, these preventive therapies have not been fully implemented, especially the use of NK-1 RAs because of the high cost. In addition, a standard therapy for CINV preventive therapy option is to use olanzapine. It is an antipsychotic drug that can be used as a preventive therapy for CINV off-label. The purpose of this study is to explain the utilization of olanzapine as alternative choice of antiemetic therapy in preventing CINV.

Keywords: Chemotherapy, Nausea, Olanzapine, Prevention, Vomiting

# **INTRODUCTION**

Chemotherapy-induced nausea and vomiting (CINV) is one of the symptoms due to the use of chemotherapy which is characterized by nausea and vomiting. It will be able to affect adherence in undergoing chemotherapy and lower the quality of life of patients (Piko & Bassam, 2009; Burke et al., 2011; Russo et al., 2014). CINV is the leading cause of morbidity and the only significant predictor of decreased health of life for cancer patients undergoing chemotherapy (Molassiotis et al., 2008; Dinis et al., 2009; Hawkins & Grunberg, 2009; Perwitasari et al., 2011; Haiderali et al., 2011).

The pathophysiology of CINV begins when chemotherapy is given. Chemotherapy drugs or their metabolites activate neurotransmitter receptors in the chemoreceptor trigger zone (CTZ) (sending afferent impulses to the vomiting center), GI channels (via vagal afferent fibers to the vomiting center), or directly to the vomiting center (Chisholm-Burns et al., 2016). The main receptors involved in the emetic response are serotonin (5-hydroxytryptamine [5-HT3]) and NK1 receptors (Rao & Faso, 2012) (Figure 1). 5-HT3 receptors are associated with acute emesis through peripheral pathways. Acute emesis arises

within 24 hours after chemotherapy (Herrstedt et al., 2011; Kawecki & Krzakowski, 2018). Other receptors involved in emesis include acetylcholine, cannabinoid receptors, corticosteroids, dopamine, histamine, neurokinin-1 (NK1) and opioids, which are located in the vomit and vestibular center of the brain. The NK1 receptor is associated with delayed emesis through a central pathway. Delayed emesis occurs after one day of chemotherapy use and usually lasts until 5 days post-chemotherapy (Aapro et al., 2015; Adel, 2017). Some antiemetic agents can inhibit different neuronal pathways. When utilized at certain concentrations, every dominant antiemetic agent obstructs only one type of receptor. Olanzapine is known to have an antiemetic mechanism of action on many receptors involved in the emetic pathway (Chiu et al., 2016a).

Several meta-analysis studies report that olanzapine is alternative choice for preventing CINV (Chelkeba et al., 2017; Yang et al., 2017). Olanzapine also has efficacy similar to other classes of drugs such as aprepitant, so it can be considered for the prevention of cancer patients with nausea and vomiting (Yang et al., 2017). This study aims to explain the utilization of olanzapine as an antiemetic therapy option in preventing CINV and its safety.

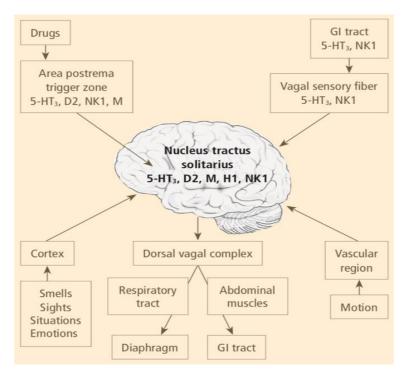


Figure 1. Pathophysiology of CINV (Hawkins & Grunberg, 2009)

# **OVERVIEW OF OLANZAPINE**

# **Structure Characteristics and Pharmacology**

Olanzapine is a second-generation antipsychotic drug compound with another name thienobenzodiazepine (Martel et al., 2016). These antipsychotics were introduced in the 90s and were widely spread because they had wider efficacy, especially in schizophrenia patients with negative symptoms, slight occurence of extrapyramidal effects, and minimal interactions with other drugs compared to previous generations (Malhotra et al., 2015). These antipsychotics have also been approved to treat patients with depressive episodes with bipolar disorder especially type 1. This drug has a very imminent similarity to first-generation such as clozapine and only differs from two extra metal truss and the lack of a chloride truss (Figure 2) (Schatzberg & Nemeroff, 2017).

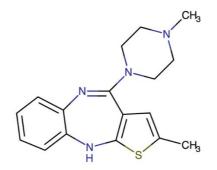


Figure 2. The chemical structure olanzapine

Olanzapine is one of the atypical antipsychotic drugs that plays a role in inhibiting dopaminergic receptors D1, D2, D3, D4, 5-HT2A, 5-HT2C, 5-HT3, and 5-HT6 receptors and muscarinic acetylcholine receptors M1, M2, M3, M4, M5, and M6 (Brafford & Glode, 2014; Hocking & Kichenadasse, 2014; Navari, 2014). The effects of olanzapine on D2 receptors, 5-HT3 receptors, and 5-HT2C receptors are known to play a significant role for inhibiting the effects of CINV or controlling CINV symptoms (Bymaster et al., 1996; Srivastava et al., 2003; Licup & Baumrucker, 2010; Chiu et al., 2016; Chelkeba et al., 2017; Al-Quteimat et al., 2019). Figure 3 shows the mechanism of action of olanzapine in preventing and controlling CINV.

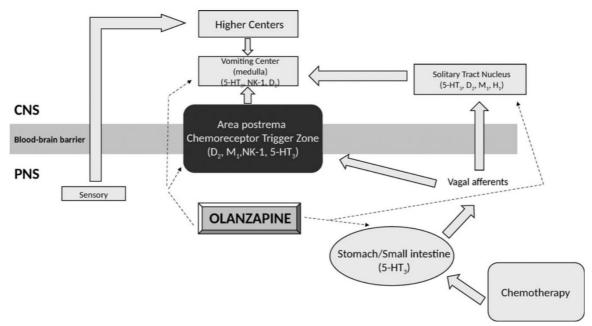


Figure 3. Action mechanism of olanzapine for prevention CINV (DeRemer et al., 2016)

# **Pharmacokinetics**

Olanzapine has a linear and dose-proportional pharmacokinetic profile throughout the clinical dose range. After administering the drug every day, it can reach a steady-state state within a week (Callaghan et al., 1999). Under normal olanzapine doses, stable plasma concentration is not appear to get beyond 150 ng/ml together with area under curve of 333 ng/h/ml (Chue & Singer, 2003).

Olanzapine absorption is not affected by simultaneous feeding. The bioavailability of oral olanzapine is 60% (Table 1) (Kassahun et al., 1997). The pharmacokinetic profile of its is signified by achieving a high plasma concentration of 156.9 ng/ml about six hours after

orally use. Its distribution volume is notified to be 1000 liters which indicates a major distribution thru the body. Olanzapine is mostly bound to plasma proteins. Plasma proteins for binding are albumin (90%) and alpha-1 glycoprotein acid (77%) (Callaghan et al., 1999).

Pharmacological Properties	PK Parameters				
Absorption	Tmax, oral: 6 hours Bioavailability, oral: Well-absorbed with first-pass metabolism (60%) Effects of food: No affect on the rate or extent of absorption				
Distribution	Protein binding: albumin (90%), alpha 1-acid glycoprotein (77%) Volume of distribution: 1000 L				
Metabolism	Hepatic: Extensive Metabolite: 10-N-glucuronide, 4'-N-desmethyl olanzapine (inactive)				
Excretion	Renal excretion: 57-60% changed; 7% Fecal excretion: 30% Renal clearance: 25 L/h Half-time: 21 to 54 hours				

 Table 1: Pharmacokinetics profile of olanzapine (Callaghan et al., 1999; Schatzberg & Nemeroff, 2017)

Olanzapine is widely metabolized in the liver, especially by the activity of the glucuronide enzyme. This drug is also metabolized by the CYP system (mainly with CYP1A2 and CYP2D6) (Na Takuathung et al., 2019). About 50-60% of phase I metabolism, the main metabolites of olanzapine are 4'-N-desmethyl and 10-N-glucuronide which are formed by CYP1A2 activity and are clinically inactive. Otherwise, CYP2D6 catalyzes the formation of flavin-containing monooxygenase and 2-hydroxide responsible for N-oxide of olanzapine. In phase II olanzapine metabolism, UGT1A4 is an important gene by producing conjugation form of olanzapine directly (Callaghan et al., 1999).

Olanzapine has a half-life ranging from 21 to 54 hours with an average half-life of 30 hours. Most olanzapine is excreted through urine in the form of metabolites around 57-60%. Only 7% of the drug removed can be found as an unchanging form. Whereas 30% are excreted through feces (Prommer, 2013; Mauri et al., 2018). The average clearance rate of olanzapine is 29.4 L/hr, however, several studies have found the clearance level about 25 L/hr (Schatzberg & Nemeroff, 2017).

# **EFFICACY AND SAFETY OF OLANZAPINE:**

Several studies regarding the addition of olanzapine to standard antiemetic regimens have been studied previously (Table 2). Passik et al (2004) state that olanzapine has effectiveness against delayed emesis caused by high or moderate emetogenic chemotherapy (Passik et al., 2004). According to Tan et al (2009), administration of olanzapine 10 mg/day for 5 days is known to increase complete response (CR) of delayed nausea and vomiting in patients receiving highly or moderately emetogenic chemotherapy combined with azacetron and dexamethasone compared to standard therapy antiemetics without using olanzapine, as well as improving the quality of life of cancer patients which is significantly seen in emotional function, insomnia, and loss of appetite that improves during chemotherapy. The most frequent side effect is drowsiness which can effectively relieve insomnia and agitation caused by dexamethasone. No serious side effects during olanzapine administration were reported (Tan et al., 2009). Lv et al (2013) mentioned that olanzapine 5 mg/day can increase CR in acute CINV. Side effects can still be well tolerated (Lv et al., 2013). Two other studies found that the incidence of acute and delayed vomiting was significantly lower in patients given a combination of olanzapine, dexamethasone, and ondansetron compared to the group without olanzapine (Wang et al., 2015; Wang et al., 2018). Similar results were obtained by Meng et al (2016) and James et al (2017) that olanzapine has the effectiveness of both acute

and delayed CINV in patients given highly and moderately emetogenic chemotherapy. There are no reports of serious side effects (Meng et al., 2016; James et al., 2017). Two other studies found that CR in the group given olanzapine was better when compared to the control group without using olanzapine. Both of these studies favored olanzapine to be superior to delayed CINV compared with acute CINV. Side effects associated with the use of olanzapine are sedation, somnolence, and loose motion, tremor. But side effects between groups were not significant (Mukhopadhyay et al., 2016; Osman et al., 2018). No patient stopped using olanzapine because of sedation or had life-threatening consequences (grade 4 toxicity) (Osman et al., 2018). A recent report found that olanzapine has the ability to prevent acute and delayed CINV better than standard antiemetic regimens without olanzapine administration (Yeo et al., 2020).

Most studies have found that olanzapine has a good effectiveness in preventing CINV symptoms when compared to placebo (Table 3 and Table 4). A randomized controlled trial study conducted by Mizukami et al (2014) in Japan reported that oral administration of olanzapine at a dose of 5 mg/day added to standard antiemetic therapies (such as dexamethasone, 5HT3-RAs, and aprepitant) can reduce the frequency of delayed CINV and improve the quality of life of patients receiving highly or moderately emetogenic chemotherapy. Sleepiness is a side effect found. There were no serious side effects, including extrapyramidal symptoms (Mizukami et al., 2014). Three other studies report that the combination of olanzapine 10 mg with three other antiemetics (dexamethasone, 5HT3-RAs, and NK-1 RAs) significantly increases the prevention of nausea and CR in the acute and delayed phases when compared with placebo in patients given highly emetogenic chemotherapy. The side effect of olanzapine found was sedation (severe at 5%) which was significantly different from placebo on the second day. However, no patients stopped the study because of unwanted sedation (Navari et al., 2016a; Clemmons et al., 2018; Saldanha et al., 2019). Jeon et al (2019) mentioned that CR did not differ significantly between the groups that were intervened by olanzapine and those given the placebo. However, patients who experience nausea are found to have fewer olanzapine regimens. In addition, the olanzapine group showed a better quality of life (Jeon et al., 2019). Another study conducted by Tienchaiananda et al (2019) revealed that 10 mg of olanzapine combined with ondansetron and dexamethasone was more effective than placebo in preventing acute CINV. Sleepiness was significantly more common in the group given olanzapine. No serious side effects were reported (Tienchaiananda et al., 2019).

Recent research shows that administration of olanzapine 5 mg in the standard antiemetic regimen (5HT3-RAs, dexamethasone, and aprepitant) can prevent CINV in patients given highly emetogenic chemotherapy (Abe et al., 2015; Nakashima et al., 2017; Hashimoto et al., 2020; Iihara et al., 2020). Adding a dose of olanzapine 5 mg or 10 mg to the standard antiemetic regimen (5HT3-RAs and dexamethasone) can both prevent CINV (Mukhopadhyay et al., 2017; Yanai et al., 2018). There was no significant difference between the 5 mg and 10 mg doses. However, the incidence of somnolence is lower when administering olanzapine at a dose of 5 mg (Yanai et al., 2018). A retrospective study conducted by Chiu et al (2016b) on olanzapine as a prophylactic and rescue CINV suggests that olanzapine 2.5 mg is also recommended to prevent CINV (Chiu et al., 2016b). However, most studies prefer dosages of 5 to 10 mg to be used in preventing CINV.

Phase II clinical studies conducted by Navari et al (2007) reported that the combination of olanzapine, dexamethasone, and palonosetron had CR in the acute, delayed, and similar overall phases among patients given highly emetogenic chemotherapy compared with moderately emetogenic chemotherapy. However, the number of patients experiencing delayed nausea on emetogenic chemotherapy is higher than that of moderately emetogenic chemotherapy (Navari et al., 2007).

Several studies on the comparison of olanzapine with other antiemetics, especially NK1-RAs, have been widely studied (Table 5 and Table 6). Shumway et al (2009) mentioned the group of patients given olanzapine was more effective in increasing CR in acute CINV when compared to the group that received aprepitant (Shumway et al., 2009). Phase III randomized studies followed by Navari et al (2011) show that olanzapine combined with dexamethasone and palonosetron can reduce the incidence of acute and delayed CINV in patients given highly emetogenic chemotherapy (Navari et al., 2011). CR levels were not significantly significant in the group of patients who received aprepitant, dexamethasone, and palonosetron (Navari et al., 2011; Shumway et al., 2015; Babu et al., 2016; Navari et al., 2016b). However, nausea is more effectively controlled by administering olanzapine regimens compared to regimens that use aprepitant (Navari et al., 2011; Navari et al., 2016b; Trifilio et al., 2017). Olanzapine is given orally in the form of tablets which dissolves quickly in the mouth, making it easy for patients to take it. In addition, olanzapine is cheaper than aprepitant, which is considered the most effective agent in treating CINV (Navari et al., 2011; Babu et al., 2016; Akshay & Basavanna, 2018; Chanthawong et al., 2019; Dhanushkodi, 2019). Side effects found were sedation and sleepiness. Both studies reported no grade 3 or 4 toxicity or extrapyramidal symptoms, hyperglycemia, or weight gain (Navari et al., 2007; Navari et al., 2011; Babu et al., 2016).

A study conducted by Maeda et al (2016) reported that olanzapine combined with palonosetron and dexamethasone did not prevent CINV in patients induced by highly emetogenic chemotherapy (Maeda et al., 2016). According to the American Society of Clinical Oncology (2017) and the National Comprehensive Cancer Network (2020), the use of 3-drug or 4-drug regimens containing olanzapine may be the best alternative choice for patients who get HEC and MEC based on clinical trial data (Hesketh et al., 2017; NCCN, 2020). Olanzapine combined with dexamethasone and palonosetron is effective in preventing acute and delayed CINV (Passik et al., 2004; Navari et al., 2007; Tan et al., 2009; Navari et al., 2015; Chiu et al., 2016b) . The combination of olanzapine with dexamethasone, 5HT3-RAs, and NK-1 RAs has a superior effect for preventing acute and delayed CINV (Navari et al., 2019).

Common side effects of olanzapine include orthostatic hypotension, fatigue, drowsiness, dry mouth, and dizziness (Muench & Hamer, 2010; Kaneishi et al., 2012; Alldredge et al., 2013; MacKintosh, 2016; Navari, 2016c; Katzung et al., 2019). Olanzapine can also cause an increase in appetite that leads to hyperphagia with consequent weight gain (Kast & Foley, 2007; De Hert et al., 2012; Kasper et al., 2015; Hou et al., 2018). Therefore, the drug must be used with caution in obese patients (Meyer & Stahl, 2009; Huang et al., 2018). Another side effect of olanzapine is hyperglycemia which can be caused due to reduced insulin sensitivity (Li et al., 2018; Nicol et al., 2018). Olanzapine can also cause extrapyramidal symptoms. However, the risk of these side effects is lower than first generation antipsychotics due to rapid dissociation of olanzapine with D2 receptors (Carison et al., 2003; Papadakis et al., 2015; Whalen et al., 2015; Tollens et al., 2018). Olanzapine must also be used with caution in elderly patients (Morita et al., 2004). Elderly patients diagnosed with dementia with symptoms of psychosis should not be given olanzapine because of an increased risk of death (Kim et al., 2011).

# **SUMMARY:**

Olanzapine is one of the latest antiemetic drugs and is considered an effective drug in preventing CINV in patients with highly and moderately emetogenic chemotherapy. In addition, olanzapine can also improve the quality of life of cancer patients who are routinely chemotherapy. The addition of this drug proved effective when combined with other class antiemetic agents. The most common side effect that occurs is somnolence. There are no

reports of SAE on short-term administration of olanzapine. However, further research is needed regarding the use of olanzapine which is associated with pharmacoeconomics when compared with other antiemetic combination therapies to control CINV.

## ABBREVIATIONS

5HT, 5-hydroxytryptamine; APR, aprepitant; AZA, azasetron; bid, twice a day; CINV, chemotherapy-induced nausea and vomiting; CR, complete response; D, dopamine; DEX, dexamethasone; DHD, diphenhydramine; FOS, fosaprepitant; HEC, highly emetogenic chemotherapy; i.m., intramuscularly; i.v., intravenously; GRA, granisetron; MEC, moderate emetogenic chemotherapy; M, muscarinic; MP, methylprednisolone; N/A, not available; NK1, neurokinin-1; OLN, olanzapine; OND, ondansetron; p.o., orally; PAL, palonosetron; RAs, receptor antagonists; SAE, serious adverse effect; TRO, tropisetron.

### **ACKNOWLEDGMENT:**

The authors are grateful to the authorities of the Faculty of Pharmacy, Airlangga University, Surabaya, Indonesia for the facilities.

## **CONFLICT OF INTEREST:**

The authors declare no conflict of interest.

# **REFERENCES:**

- Piko B, and Bassam A. Treatment of Tumor Therapy-Induced Nausea and Vomiting. Magyar Onkologia. 2009; 53(1): 39-45.
- Burke TA, Wisniewski T, Ernst FR. Resource Utilization and Costs Associated with Chemotherapy-Induced Nausea and Vomiting (CINV) Following Highly or Moderately Emetogenic Chemotherapy Administered in The US Outpatient Hospital Setting. Supportive Care in Cancer. 2011;19(1): 131-140.
- Russo S, Cinausero M, Gerratana L, Bozza C, Iacono D, Driol P, et al. Factors Affecting Patient's Perception of Anticancer Treatments Side-Effects: An Observational Study. Expert Opinion on Drug Safety. 2014; 13(2): 139-150.
- Molassiotis A, Saunders M, Valle J, Wilson G, Lorigan P, Wardley A, et al. A Prospective Observational Study of Chemotherapy-Related Nausea and Vomiting in Routine Practice in A UK Cancer Centre. Supportive Care in Cancer. 2008; 16(2): 201-208.
- Dinis J, Wisniewski T, Moreira A, Raposo J, Ma L, Burke TA. Chemotherapy-Induced Nausea and Vomiting in Portugal: Incidence versus Healthcare Provider Estimations and Effect on Quality of Life. Therapy. 2009; 6(4): 595-602.
- Hawkins R, and Grunberg S. Chemotherapy-Induced Nausea and Vomiting: Challenges and Opportunities for Improved Patient Outcomes. Clinical Journal of Oncology Nursing. 2009; 13(1): 54-64.
- Perwitasari DA, Mustofa M, Atthobari J, Dwiprahasto I. Impact of Chemotherapy-Induced Nausea and Vomiting on Quality of Life in Indonesian Patients with Gynecologic Cancer. International Journal of Gynecological Cancer. 2011; 22(1): 139-145.
- Haiderali A, Menditto L, Good M, Teitelbaum A, Wegner J. Impact on Daily Functioning and Indirect/Direct Costs Associated with Chemotherapy-Induced Nausea and Vomiting (CINV) in A US Population. Supportive Care in Cancer. 2011; 19(6): 843-851.
- Chisholm-Burns MA, Schwinghammer TL, Wells BG, Malone PM, Kolesar JM, DiPiro JT. Editors. Pharmacotherapy Principle & Practice. United States: McGraw-Hill Education. 2016; 4<sup>th</sup> Ed: pp. 323-324

- Rao KV, Faso A. Chemotherapy-Induced Nausea and Vomiting: Optimizing Prevention and Management. American Health and Drug Benefits. 2012; 5(4): 232-240.
- Herrstedt J, Rapoport B, Warr D, Roila F, Rittenberg C, Hesketh PJ. Acute Emesis: Moderately Emetogenic Chemotherapy. Supportive Care in Cancer. 2011; 19(1): 15-23.
- Kawecki A, and Krzakowski M. Chemotherapy- and Radiotherapy-Induced Nausea and Vomiting. Oncology in Clinical Practice. 2018; 14(2): 53-61.
- Aapro M, Jordan K, Feyer P. Pathophysiology and Classification of Chemotherapy-Induced Nausea and Vomiting. In: Aapro M, Jordan K, Feyer P, eds. Prevention of Nausea and Vomiting in Cancer Patients. UK: Springer Healthcare Ltd. 2015; pp. 5-14.
- Chiu L, Chow R, Popovic M, Navari RM, Shumway NM, Chiu N, et al. Efficacy of Olanzapine for The Prophylaxis and Rescue of Chemotherapy-Induced Nausea and Vomiting (CINV): A Systematic Review and Meta-Analysis. Supportive Care in Cancer. 2016; 24(5): 2381-2392.
- Chelkeba L, Gidey K, Mamo A, Yohannes B, Matso T, Melaku T. Olanzapine for Chemotherapy-Induced Nausea and Vomiting: Systematic Review and Meta-Analysis. Pharmacy Practice. 2017; 15(1): 877.
- Yang T, Liu Q, Lu M, Ma L, Zhou Y, Cui Y. Efficacy of Olanzapine for The Prophylaxis of Chemotherapy-Induced Nausea and Vomiting: A Meta Analysis. British Journal of Clinical Pharmacology. 2017; 83: 1369-1379.
- Martel ML, Klein LR, Rivard RL, Cole JB. A Large Retrospective Cohort of Patients Receiving Intravenous Olanzapine in the Emergency Department. Academic Emergency Medicine. 2016; 23(1): 29-35.
- Malhotra K, Vu P, Wang DH, Lai H, Faziola LR. Olanzapine-Induced Neutropenia. Mental Illness. 2015; 7(1): 5871.
- Schatzberg A. and Nemeroff C. The American Psychiatric Association Publishing Textbook of Psychopharmacology. United State: American Psychiatric Association Publishing. 2017; 5th Ed.
- DrugBank. Olanzapine. Available at: https://www.drugbank.ca/drugs/DB00334. Accessed Mar 03, 2020.
- Brafford MV, and Glode A. Olanzapine: An Antiemetic Option for Chemotherapy-Induced Nausea and Vomiting. Journal of The Advanced Practitioner in Oncology. 2014; 5: 24-29.
- Hocking CM, and Kichenadasse G. Olanzapine for Chemotherapy-Induced Nausea and Vomiting: A Systematic Review. Supportive Care in Cancer. 2014; 22: 1143-1151.
- Navari RM. Olanzapine for The Prevention and Treatment of Chronic Nausea and Chemotherapy-Induced Nausea and Vomiting. European Journal of Pharmacology. 2014; 722: 180-186.
- Bymaster FP, Calligaro DO, Falcone JF, Marsh RD, Moore NA, Tye NC, et al. Radioreceptor Binding Profile of The Atypical Antipsychotic Olanzapine. Neuropsychopharmacology. 1996; 14(2): 87-96.
- Srivastava M, Brito-Dellan N, Davis MP, Leach M, Lagman R. Olanzapine as An Antiemetic in Refractory Nausea and Vomiting in Advanced Cancer. Journal of Pain Symptom Management. 2003; 25(6): 578-582.
- Licup N, and Baumrucker S. Olanzapine for Nausea and Vomiting. American Journal of Hospice and Palliative Medicine. 2010; 27(6): 432-434.
- Al-Quteimat O, Tollison J, Siddiqui MA. Olanzapine for Prevention or Management of Chemotherapy-Induced Nausea and Vomiting: A Promising Option. Journal of Hematology Oncology Pharmacy. 2019; 9(1): 9-15.

- DeRemer DL, Clemmons AB, Orr J, Clark SM, Gandhi AS. Emerging Role of Olanzapine for Prevention and Treatment of Chemotherapy-Induced Nausea and Vomiting. Pharmacotherapy. 2016; 36(2): 218-229.
- Callaghan JT, Bergstrom RF, Ptak LR, Beasley CM. Olanzapine: Pharmacokinetic and Pharmacodynamic Profile. Clinical Pharmacokinetics. 1999; 37(3): 177-193.
- Chue P, and Singer P. A Review of Olanzapine-Associated Toxicity and Fatality in Overdose. Journal of Psychiatry and Neuroscience. 2003; 28(4): 253-261.
- Kassahun K, Mattiuz E, Nyhart E Jr, Obermeyer B, Gillespie T, Murphy A, et al. Disposition and Biotransformation of The Antipsychotic Agent Olanzapine in Humans. Drug Metabolism and Disposition. 1997; 25: 81-93.
- Na Takuathung M, Hanprasertpong N, Teekachunhatean S, Koonrungsesomboon N. Impact of CYP1A2 Genetic Polymorphisms on Pharmacokinetics of Antipsychotic Drugs: A Systematic Review and Meta-Analysis. Acta Psychiatrica Scandinavica. 2019; 139(1): 15-25.
- Prommer E. Olanzapine: Palliative Medicine Update. American Journal of Hospice and Palliative Medicine. 2013; 30(1): 75-82
- Mauri MC, Paletta S, Di Pace C, Reggiori A, Cirnigliaro G, Valli I, Altamura AC. Clinical Pharmacokinetics of Atypical Antipsychotics: An Update. Clinical Pharmacokinetics. 2018; 57(12): 1493-1528.
- Passik SD, Navari RM, Jung S-H, Nagy C, Vinson J, Kirsh KL, et al. A Phase I Trial of Olanzapine (Zyprexa) for The Prevention of Delayed Emesis in Cancer Patients: A Hoosier Oncology Group Study. Cancer Investigation. 2004; 22: 383-388.
- Tan L, Liu J, Liu X, Chen J, Yan Z, Yang H, Zhang D. Clinical Research of Olanzapine for Prevention of Chemotherapy-Induced Nausea and Vomiting. Journal of Experimental and Clinical Cancer Research. 2009; 28: 131.
- Lv YL, Liu W, Du YJ, Feng L, Wang YD, Wang L. Antiemetic Effect of Low Dose Olanzapine in Solid Tumor Chemotherapy. Chinese Journal of Cancer Prevention and Treatment. 2013; 20: 544-554.
- Wang X, Wang L, Wang H, Zhang H. Effectiveness of Olanzapine Combined with Ondansetron in Prevention of Chemotherapy-Induced Nausea and Vomiting of Non-Small Cell Lung Cancer. Cell Biochemistry and Biophysics. 2015; 72(2): 471-473.
- Wang W, Lou G, Zhang Y. Olanzapine with Ondansetron and Dexamethasone for The Prevention of Cisplatin-Based Chemotherapy-Induced Nausea and Vomiting in Lung Cancer. Medicine. 2018; 97: 1-6.
- Meng Q, Chen GH, Guo PM. Olanzapine Combined with Normal Antiemetic Drugs in Patients on Solid Tumor Chemotherapy: Antiemetic Effect and Impact on Quality of Life. World Chinese Journal of Digestology. 2016; 24: 1117-1123.
- James E, Drisya PM, Jose WM. Olanzapine Combined with Standard Antiemetic Regiments for Prevention of Chemotherapy-Induced Nausea and Vomiting: A Single-Center Experience for South India. Asian Journal of Pharmaceutical and Clinical Research. 2017; 10(11): 247-251.
- Mukhopadhyay S, Kwatra G, Alice KP, Badyal D. Role of Olanzapine in Chemotherapy-Induced Nausea and Vomiting on Platinum-based Chemotherapy Patients: A Randomized Controlled Study. Supportive Care in Cancer. 2017; 25(1): 145-154
- Osman AAM, Elhassan MMA, AbdElrahim BHA, Ahmed FHA, Yousif JBH, Ahmed MAM, et al. Olanzapine for The Prevention of Chemotherapy-Induced Nausea and Vomiting: A Comparative Study from Sudan. Journal of Global Oncology. 2018; 4: 1-9.
- Mizukami N, Yamauchi M, Koike K, Watanabe A, Ichihara K, Masumori N, Yamakage M. Olanzapine for The Prevention of Chemotherapy-Induced Nausea and Vomiting in Patients Receiving Highly or Moderately Emetogenic Chemotherapy: A Randomized,

Double-Blind, Placebo-Controlled Study. Journal of Pain Symptom and Management. 2014; 47(3): 542-550.

- Navari RM, and Aapro M. Antiemetic Prophylaxis for Chemotherapy-Induced Nausea and Vomiting. The New England Journal of Medicine. 2016; 374(14): 1356-1367.
- Clemmons AB, Orr J, Andrick B, Gandhi A, Sportes C, DeRemer D. Randomized, Placebo-Controlled, Phase III Trial of Fosaprepitant, Ondansetron, Dexamethasone (FOND) versus FOND plus Olanzapine (FOND-O) for Prevention of Chemotherapy-Induced Nausea and Vomiting in Patients with Hematologic Malignancies Receiving Highly Emetogenic Chemotherapy and Hematopoietic Cell Transplantation Regimens: The FOND-O Trial. Biology of Blood and Marrow Transplantation. 2018; 24: 2065-2071.
- Saldanha SC, Dassapa L, Jacob LA, Babu SM, Lokesh KN, Rudresha AH, et al. Efficacy of olanzapine combination in prevention of nausea & vomiting in highly emetogenic chemotherapy. Annals of Oncology. 2019; 30(5): v722.
- Jeon SY, Han HS, Bae WK, Park MR, Shim H, Lee SC, et al. A Randomized, Double-Blind, Placebo-Controlled Study of The Safety and Efficacy of Olanzapine for The Prevention of Chemotherapy-Induced Nausea and Vomiting in Patients Receiving Moderately Emetogenic Chemotherapy: Results of The Korean South West Oncology Group (KSWOG) Study. Cancer Research and Treatment. 2019; 51(1): 90-97.
- Tienchaiananda P, Nipondhkit W, Maneenil K, Sa-nguansai S, Payapwattanawong S, Laohavinij S, et al. A Randomized, Double-Blind, Placebo-Controlled Study Evaluating The Efficacy of Combination Olanzapine, Ondansetron and Dexamethasone for Prevention of Chemotherapy-Induced Nausea and Vomiting in Patients Receiving Doxorubicin plus Cyclophosphamide. American Journal of Hospice and Palliative Medicine. 2019; 8(4): 372-380.
- Abe M, Hirashima Y, Kasamatsu Y, Kado N, Komeda S, Kuji S, et al. Efficacy and Safety of Olanzapine Combined with Aprepitant, Palonosetron, and Dexamethasone for Preventing Nausea and Vomiting Induced by Cisplatin-Based Chemotherapy in Gynecological Cancer: KCOG-G1301 Phase II trial. Supportive Care in Cancer. 2016;24(2):675-682.
- Nakashima K, Murakami H, Yokoyama K, Omori S, Wakuda K, Ono A, et al. A Phase II Study of Palonosetron, Aprepitant, Dexamethasone and Olanzapine for The Prevention of Cisplatin-Based Chemotherapy-Induced Nausea and Vomiting in Patients with Thoracic Malignancy. Japanese Journal of Clinical Oncology. 2017; 47(9): 840-843.
- Hashimoto H, Abe M, Tokuyama O, Mizutani H, Uchitomi Y, Yamaguchi T, et al. Olanzapine 5 mg plus Standard Antiemetic Therapy for The Prevention of Chemotherapy-Induced Nausea and Vomiting (J-FORCE): A Multicentre, Randomised, Double-Blind, Placebo-Controlled, Phase 3 Trial. The Lancet Oncology. 2020; 21(2): 242-249.
- Iihara H, Shimokawa M, Hayasaki Y, Fujita Y, Abe M, Takenaka M, et al. Efficacy and Safety of 5 mg Olanzapine Combined with Aprepitant, Granisetron and Dexamethasone to Prevent Carboplatin-Induced Nausea and Vomiting in Patients with Gynecologic Cancer: A Multi-Institution Phase II Study. 2020; 156(3): 629-635.
- Mukhopadhyay S, Dutta P, Bhattacharya B, Banerjee S, Biswas S, Mukhopadhyay-Samanta B. Low Dose vs. Standard Dose Adjuvant Olanzapine in Chemotherapy Induced Nausea and Vomiting: A Prospective, Randomized, Double Blinded, Controlled Study. Clinical Therapeutics. 2017; 39(8): E17.
- Yanai T, Iwasa S, Hashimoto H, Ohyanagi F, Takiguchi T, Takeda K, et al. A Double-Blind Randomized Phase II Dose-Finding Study of Olanzapine 10 mg or 5 mg for The Prophylaxis of Emesis Induced by Highly Emetogenic Cisplatin-Based Chemotherapy. International Journal of Clinical Oncology. 2018; 23(2): 382-388.

- Chiu L, Chiu N, Chow R, Zhang L, Pasetka M, Stinson J, et al. Olanzapine for The Prophylaxis and Rescue of Chemotherapy-Induced Nausea and Vomiting (CINV): A Retrospective Study. American Journal of Hospice and Palliative Medicine. 2016; 5(3): 172-178.
- Navari RM, Einhorn LH, Loehrer PJ, Sr., Passik SD, Vinson J, McClean J, et al. A Phase II Trial of Olanzapine, Dexamethasone, and Palonosetron for The Prevention of Chemotherapy-Induced Nausea and Vomiting: A Hoosier Oncology Group Study. Supportive Care in Cancer. 2007; 15: 1285-1291.
- Shumway N, Terrazzino S, Jones C. A Randomized Pilot Study Comparing Aprepitant to Olanzapine for Treatment of Chemotherapy-Induced Nausea and Vomiting. ASCO Annual Meeting Proceedings 2009. http://meetinglibrary.asco.org/content/30941-65. Accessed Mar 12, 2020.
- Navari RM, Gray SE, Kerr AC. Olanzapine versus Aprepitant for The Prevention of Chemotherapy-Induced Nausea and Vomiting: A Randomized Phase III Trial. The Journal of Supportive Oncology. 2011; 9(5): 188-195.
- Shumway NM, Terrazzino SE, Jones CB. A Randomized Pilot Study Comparing Olanzapine (Zyprexa) to Aprepitant (Emend) for Treatment of Chemotherapy-Induced Nausea and Vomiting. Journal of Pain Management. 2015; 8: 233-241.
- Babu G, Saldanha SC, Kuntegowdanahalli L, Jacob LA, Mallekavu SB, Dasappa L, et al. The Efficacy, Safety, and Cost Benefit of Olanzapine versus Aprepitant in Highly Emetogenic Chemotherapy: A Pilot Study from South India. Chemotherapy Research and Practice. 2016; 2016: 3439707.
- Navari R, Nagy C, Le-Rademacher J, Loprinzi C. Olanzapine versus Fosaprepitant for The Prevention of Concurrent Chemotherapy Radiotherapy-Induced Nausea and Vomiting. Journal of Community Supportive and Oncology. 2016; 14(4): 141-147.
- Trifilio S, Welles C, Seeger K, Mehta S, Fishman M, McGowan K, et al. Olanzapine Reduces Chemotherapy-induced Nausea and Vomiting Compared With Aprepitant in Myeloma Patients Receiving High-dose Melphalan Before Stem Cell Transplantation: A Retrospective Study. Clinical Lymphoma, Myeloma and Leukemia. 2017; 17(9): 584-589.
- Akshay JK, and Basavanna OL. Cost-Effectiveness of Newer Anti-Emesis in The Prevention of Chemotherapy Induced Nausea and Vomiting: A Pharmaco-economic Study Analysis. International Journal of Basic and Clinical Pharmacology. 2018; 7(6): 1141-1146.
- Chanthawong S, Lim YH, Subongkot S, Chan A, Andalusia R, Bustamam RS, et al. Cost-Effectiveness Analysis of Olanzapine-Containing Antiemetic Therapy for Managing Highly Emetogenic Chemotherapy in Southeast Asia: A Multinational Study. Supportive Care in Cancer 2019; 27: 1109-1119.
- Dhanushkodi M. Olanzapine: The Game-Changer "Antiemetic'. Indian Journal of Paediatric Oncology. 2019; 40(2): 274-276.
- Navari RM, Qin R, Ruddy KJ, Liu H, Powell SF, Dietrich MBL, et al. Olanzapine for The Prevention of Chemotherapy-Induced Nausea and Vomiting (CINV) in Patients Receiving Highly Emetogenic Chemotherapy (HEC): Alliance A221301, A Randomized, Double-blind, Placebo-Controlled Trial. American Society of Clinical Oncology. 2015; 33.
- Maeda A, Ura T, Asano C, Haegawa I, Nomura M, Komori A, et al. A Phase II Trial of Prophylactic Olanzapine Combined with Palonosetron and Dexamethasone for Preventing Nausea and Vomiting Induced by Cisplatin. Asia-Pacific Journal of Clinical Oncology. 2016; 12(3): 254-258.

- Hesketh PJ, Kris MG, Basch E, Bohlke K, Barbour SY, Clark-Snow RA, et al. Antiemetics: American Society of Clinical Oncology Clinical Practice Guideline Update. Journal of Clinical Oncology. 2017; 35(28): 3240-3261.
- National Comprehensive Cancer Network. NCCN Clinical Practice Guidelines in Oncology:<br/>Antiemesis, Version 1.2020. Available at:<br/>https://www.nccn.org/professionals/physician\_gls/pdf/antiemesis.pdf. Accessed Mar<br/>18, 2020.
- Tanaka K, Inui N, Karayama M, Yasui H, Hozumi H, Suzuki Y. Olanzapine-Containing Antiemetic Therapy for The Prevention of Carboplatin-Induced Nausea and Vomiting. Cancer Chemotherapy and Pharmacology. 2019; 84: 147-153.
- Muench J, and Hamer AM. Adverse Effects of Antipsychotic Medications. American Family Physician. 2010; 81(5): 617-622.
- Kaneishi K, Kawabata M, Morita T. Olanzapine for The Relief of Nausea in Patients With Advanced Cancer and Incomplete Bowel Obstruction. Journal of Pain Symptom and Management. 2012; 44(4): 604-607.
- Alldredge, B.K., Corelli, R.L., Ernst, M.E., Guglielmo, B.J., Jacobson, P.A., Kradjan, W.A., Williams, B.R. Editors. Applied Therapeutics: The Clinical Use of Drugs. Philadelphia: Lippincott Williams & Wilkins. 2013; 10th Ed: p. 106.
- MacKintosh D. Olanzapine in the Management of Difficult to Control Nausea and Vomiting in a Palliative Care Population: A Case Series. Journal of Palliative Medicine. 2016; 19(1): 87-90.
- Navari RM. Editor. Management of Chemotherapy-Induced Nausea and Vomiting New Agents and New Uses of Current Agents. Unites State: Springer International Publishing Switzerland. 2016; pp. 118.
- Katzung BG, Kruidering-Hall M, Trevor AJ. Editors. Katzung & Trevor's Pharmacology Examination & Board Review. United States: McGraw-Hill Education. 2019; 12th Ed: pp. 243-244.
- Kast RE, and Foley KF. Cancer Chemotherapy and Cachexia: Mirtazapine and Olanzapine are 5-HT3 Antagonists with Good Antinausea Effects. European Journal of Cancer Care. 2007; 16: 351-354.
- De Hert M, Detraux J, van Winkel R, Yu W, Correll CU. Metabolic and Cardiovascular Adverse Effects Associated with Antipsychotic Drugs. Nature Reviews Endocrinology. 2012; 8(2): 114-126.
- Kasper DL, Hauser SL, Jameson JL, Fauci AS, Longo DL, Loscalzo J. Editors. Harrison's Principles of Internal Medicine. United States: McGraw-Hill Education. 2015; 19th Ed: pp. 64.
- Hou PH, Chang GR, Chen CP, Lin YL, Chao IS, Shen TT, Mao FC. Long-Term Administration of Olanzapine Induces Adiposity and Increases Hepatic Fatty Acid Desaturation Protein in Female C57BL/6J Mice. Iranian Journal of Basic Medical Sciences. 2018; 21(5): 495-501.
- Meyer JM, and Stahl SM. The Metabolic Syndrome and Schizophrenia. Acta Psychiatrica Scandinavica. 2009; 119(1): 4-14.
- Huang M, Yu L, Pan F, Lu S, Hu S, Hu J, et al. A Randomized, 13-Week Study Assessing The Efficacy and Metabolic Effects of Paliperidone Palmitate Injection and Olanzapine in First-Episode Schizophrenia Patients. Progress in Neuro-Psychopharmacology and Biological Psychiatry. 2018; 81: 122-130.
- Li R, Ou J, Li L, Yang Y, Zhao J, Wu R. The Wnt Signaling Pathway Effector TCF7L2 Mediates Olanzapine-Induced Weight Gain and Insulin Resistance. Frontiers in Pharmacology. 2018; 9: 379.

- Nicol GE, Yingling MD, Flavin KS, Schweiger JA, Patterson BW, Schechtman KB, Newcomer JW. Metabolic Effects of Antipsychotics on Adiposity and Insulin Sensitivity in Youths: A Randomized Clinical Trial. JAMA Psychiatry. 2018; 75(8): 788-796.
- Carlson CD, Cavazzoni PA, Berg PH, Wei H, Beasley CM, Kane JM. An Integrated Analysis of Acute Treatment-Emergent Extrapyramidal Syndrome in Patients with Schizophrenia during Olanzapine Clinical Trials: Comparisons with Placebo, Haloperidol, Risperidone, or Clozapine. Journal of Clinical Psychiatry. 2003; 64(8): 898-906.
- Papadakis M, McPhee SJ, Rabow MW. Editors. Current Medical Diagnosis & Treatment. United States: McGraw-Hill Education. 2015; 54th Ed: pp. 1046.
- Whalen K, Finkel R, Panavelil TA. Editors. Illustrated Reviews: Pharmacology. Philadelphia: Wolters Kluwer. 2015; 6th Ed: pp. 146-147.
- Tollens F, Gass N, Becker R, Schwarz AJ, Risterucci C, Künnecke B, et al. The Affinity of Antipsychotic Drugs to Dopamine and Serotonin 5-HT2 receptors Determines Their Effects on Prefrontal-Striatal Functional Connectivity. European Neuropsychopharmacol. 2018; 28(9): 1035-1046.
- Morita T, Tei Y, Shishido H, Inoue S. Olanzapine-Induced Delirium in A Terminally III Cancer Patient. Journal of Pain Symptom Management. 2004; 28: 102-103.
- Kim HM, Chiang C, Kales HC. After The Black Box Warning: Predictors of Psychotropic Treatment Choices for Older Patients with Dementia. Psychiatric Services. 2011; 62(10): 1207-1214.
- Yeo W, Lau TKH, Li L, Lai KT, Pang E, Cheung M, et al. A Randomized Study of Olanzapine-Containing versus Standard Antiemetic Regimens for The Prevention of Chemotherapy-Induced Nausea and Vomiting in Chinese Breast Cancer Patients. The Breast. 2020; 50: 30-3

Author	Population	Antiemetic Regimen		Safety		
			Acute	Delayed	Overall	
Tan et al., 2009	n = 229; 18-74 yr received HEC or MEC	OLN 10 mg p.o. days 1-5 AZA 10 mg i.v day 1 DEX 10 mg i.v. day 1	AN w/o OLN: 86.96% (HEC) OLN: 94.64% (HEC)	DN w/o OLN: 30.43% (HEC) OLN: 69.64% (HEC)	NC w/o OLN: 28.26% (HEC) OLN: 69.64% (HEC)	Somnolence no SAE
			w/o OLN: 93.54% (MEC) OLN: 98.46% (MEC)	w/o OLN: 58.06% (MEC) OLN: 83.07% (MEC)	w/o OLN: 56.45% (MEC) OLN: 83.07% (MEC)	
			AV w/o OLN: 89.13% (HEC) OLN: 91.07% (HEC)	DV w/o OLN: 56.52% (HEC) OLN: 78.57% (HEC)	VC w/o OLN: 56.52% (HEC) OLN: 78.57% (HEC)	
			w/o OLN: 96.77% (MEC) OLN: 96.92% (MEC) p > 0.05 (all)	w/o OLN: 75.80% (MEC) OLN: 89.23% (MEC) p < 0.05 (all)	w/o OLN: 75.80 (MEC) OLN: 89.23% (MEC) p < 0.05 (all)	
Lv et al., 2013	n = 60; 31-72 yr received HEC or MEC	OLN 2,5 mg bid or 5 mg p.o. day 1 DHD 20 mg i.m. day 1 DEX 5-10 mg i.v. day 1 TRO 5 mg i.v. day 1	w/o OLN: 36.7% OLN: 73.3% p < 0.05	N/A	N/A	Somnolence (not significant, p > 0.05) no SAE
Meng et al., 2016	n = 60; <60  yrs vs. $\geq 60 \text{ yrs received}$ MEC or HEC	OLN 2,5 mg bid days 1-5 GRA 3 mg day 1 DEX 5 mg i.v. day 1	w/o OLN: 37.9% (HEC) OLN:48.5% (HEC) p = 0.01 (p < 0.05)	w/o OLN: 20.7% (HEC) OLN: 35.5% (HEC) p = 0.04 (p < 0.05)	N/A	Somnolence, fatigue no SAE
			w/o OLN: 45.2% (MEC) OLN: 63.0% (MEC) p = 0.008	w/o OLN: 22.6% (MEC) OLN: 37.0% (MEC) p = 0.02		
Mukhopadhyay et al., 2016	$n = 100; \ge 18$ up to 80 yr received HEC	OLN 10 mg p.o days 1-5 PAL 0,25 mg i.v. day 1 DEX 8 mg i.v. day 1	w/o OLN: 94.4% (HEC) OLN: 97.2% (HEC) p = 0.5	w/o OLN: 38.9% (HEC) OLN: 94.4% (HEC) p < 0.0001	w/o OLN: 36.1% (HEC) OLN: 91.7% (HEC) p < 0.0001	$\label{eq:sedation} \begin{array}{ll} \mbox{Sedation}, & \mbox{somnolence}, \\ \mbox{tremor, loose motion} \\ \mbox{(not significant, } p > 0.02), \end{array}$
			w/o OLN: 92.9% (MEC) OLN: 100.0% (MEC) p > 0.9	w/o OLN: 50% (MEC) OLN: 100.0% (MEC) p < 0.0001	w/o OLN: 50% (MEC) OLN: 100.0% (MEC) p < 0.0001	No SAE
Osman et al., 2018	n = 131; 17-76 yr received MEC or HEC	OLN 10 mg p.o. days 1-4 (HEC) OLN 10 mg p.o. days 1-3 (MEC) OND 8-16 mg i.v. day 1 OND 8 mg bid p.o. days 1-5 DEX 8-16 mg i.v. day 1	w/o OLN: 71.6% OLN: 86.0% p = 0.086	w/o OLN: 30.9% OLN: 72.0% p < 0.01	w/o OLN: 25.9% OLN: 66% p < 0.01	Sedation (grade 1-3), somnolence (grade 1-2) No SAE
Yeo et al., 2020	n = 120; 32-71 yr received HEC	OLN 10 mg p.o. days 1-5 OND 8 mg p.o. or i.v. day 1 DEX 12 mg p.o. or i.v. day 1 APR 125 mg p.o. day 1 APR 80 mg p.o. days 2-3	Cycle 1 with higher rates w/o OLN: 51.7% OLN: 70.0% p = 0.0397 (p < 0.05)	Cycle 1 with higher rates w/o OLN: 74.2% OLN: 92.9% p = 0.0254 (p < 0.05)	Cycle 1 with higher rates w/o OLN: 38.3% OLN: 65.0% p = 0.0035 (p < 0.05)	Somnolence, fatigue, dizziness No SAE

#### Table 2: Complete Response With Olanzapine Compared Without Olanzapine in The Acute, Delayed, and Overall Phase

APR 80 mg p.o. days 2-3 AN, acute nausea; AV, acute vomiting; AZA, azasetron; bid, twice a day; DEX, dexamethasone; DHD, diphenhydramine; DN, delayed nausea; DV, delayed vomiting; GRA, granisetron; HEC, highly emetogenic chemotherapy; i.m, intramuscularly; i.v, intravenously; MEC, moderate emetogenic chemotherapy; N/A, not available; NC, nausea of whole period of chemotherapy; OLN, olanzapine; OND, ondansetron; p.o, orally; PAL, palonosetron; SAE, serious adverse effect; TRO, tropisetron; VC, vomiting of whole period of chemotherapy; w/o, without.

Author	Population	Antiemetic Regimen	pine Compared With Placebo in The Acute, Delayed, a Complete Response			Safety
	_		Acute	Delayed	Overall	
Mizukami et al., 2014	n = 44; 22-78 yr received HEC or MEC	OLN 5 mg p.o. days 0-5 DEX 9,9 mg i.v. day 1 DEX 6,6 mg i.v. days 2-4 APR 125 mg p.o day 1 APR 80 mg p.o days 2-3 5-HT <sub>3</sub> receptor antagonist day 1	Placebo: 86.0% OLN: 100.0% p = 0.233	Placebo: 73% OLN: 100.0% p = 0.021 (p < 0.05)	Placebo: 68.0% OLN: 100.0% p = 0.009 (p < 0.05)	Drowsiness No SAE
Navari et al., 2016 (nejm)	n = 380; 28-89 yr received HEC	OLN 10 mg p.o. days 1-4 DEX 12 mg p.o. day 1 DEX 8 mg p.o. days 2-4 5-HT <sub>3</sub> receptor antagonist day 1 NK1 receptor antagonist day 1-3	Placebo: 65.0% OLN: 86.0% p < 0.001 (p < 0.05)	Placebo: 52.0% OLN: 67.0% p = 0.007 (p < 0.05)	Placebo: 41.0% OLN: 64.0% p < 0.001 (p < 0.05)	Sedation (severe in 5%) on day 2 No SAE
Clemmons et al., 2018	n = 101; 22-74 yr received HEC	OLN 10 mg p.o. (on each day and 3 additional days after chemotherapy) OND 8-16 mg p.o. or i.v. DEX 8-20 mg p.o. or i.v. (on each day of chemotherapy) FOS 150 mg i.v. day 1 OND 8 mg p.o. DEX 4 mg p.o. (on days of total body irradiation)	Placebo: 62.0% OLN: 76% p = 0.13	Placebo: 30.0% OLN: 60.8% p = 0.001 (p < 0.05)	Placebo: 26.0% OLN: 55.0% p = 0.003 (p < 0.05)	N/A
Jeon et al., 2019	n = 56; 30-79 yr received MEC	OLN 10 mg p,o. days 1-5 PAL 0,25 mg i.v. day 1 DEX 12 mg i.v. day 1	Placebo: 88.0% OLN: 96.5% p = 0.326	Placebo: 48.0% OLN: 69.0% p = 0.118	Placebo: 48.0% OLN: 69.0% p = 0.118	Somnolence, fatigue No SAE
Tienchaiananda et al., 2019	n = 39; 27-67 yr received HEC	OLN 10 mg p.o. days 1-4 OND 8 mg i.v. day 1 DEX 20 mg i.v. day 1 DEX 10 mg p.o. days 1-4	Placebo: 36.8% OLN: 75.0% p = 0.016 (p < 0.05)	Placebo: 26.3% OLN: 50.0% p = 0.129	Placebo: 21,1% OLN: 50% p = 0.060	Somnolence (p < 0.001) No SAE
Hashimoto et al., 2020	n = 710; 22-75 yr received HEC	OLN 5 mg p.o days 1-4 DEX 12 mg i.v. or p.o. day 1 DEX 8 mg i.v. or p.o. days 2-4 PAL 0.75 mg i.v. day 1 NK1 receptor antagonist day 1-3	Placebo: 89.0% OLN: 95.0% p = 0.0021	Placebo: 66.0% OLN: 79.0% p < 0.0001	Placebo: 64.0% OLN: 78.0% p < 0.0001	Constipation, hiccups, somnolence, insomnia, dizziness, dry mouth No SAE

Table 3: Complete Response With Olanzapine Cor	npared With Placebo in The Acute, Delayed, and Overall Phase
Table 5. Complete Response With Olanzapine Col	inparcu vitin i lacebo in The Acute, Delayeu, and Overan i hase

5HT3, 5-hydroxytryptamine-3; APR, aprepitant; DEX, dexamethasone; FOS, fosaprepitant; HEC, highly emetogenic chemotherapy; i.v., intravenously; MEC, moderate emetogenic chemotherapy; N/A, not available; NK1, neurokinin-1; OLN, olanzapine; OND, ondansetron; p.o., orally; PAL, palonosetron; SAE, serious adverse effect.

Author	Population	Antiemetic Regimen	Patients with Nausea			Safety	
			Acute	Delayed	Overall		
Mizukami et al., 2014	n = 44; 22-78 yr received HEC or MEC	OLN 5 mg p.o. days 0-5 DEX 9,9 mg i.v. day 1 DEX 6,6 mg i.v. days 2-4 APR 125 mg p.o day 1 APR 80 mg p.o days 2-3 5-HT <sub>3</sub> receptor antagonist day 1	N/A	N/A	N/A	Drowsiness No SAE	
Navari et al., 2016 (nejm)	n = 380; 28-89 yr received HEC	OLN 10 mg p.o. days 1-4 DEX 12 mg p.o. day 1 DEX 8 mg p.o. days 2-4 5-HT <sub>3</sub> receptor antagonist day 1 NK1 receptor antagonist day 1-3	Placebo: 45.0% OLN: 74.0% p = 0.002 (p < 0.05)	Placebo: 25.0% OLN: 42.0% p = 0.002 (p < 0.05)	Placebo: 22.0% OLN: 37.0% p = 0.002 (p < 0.05)	Sedation (severe in 5%) on day 2 No SAE	
Clemmons et al., 2018	n = 101; 22-74 yr received HEC	OLN 10 mg p.o. (on each day and 3 additional days after chemotherapy) OND 8-16 mg p.o. or i.v. DEX 8-20 mg p.o. or i.v. (on each day of chemotherapy) FOS 150 mg i.v. day 1 OND 8 mg p.o. DEX 4 mg p.o. (on days of total body irradiation)	Placebo: 50.0% OLN: 68.0% p = 0.05	Placebo: 18.0% OLN: 42.5% p = 0.011 (p < 0.05)	Placebo: 13.0% OLN: 39.0% p = 0.006	N/A	
Jeon et al., 2019	n = 56; 30-79  yr received MEC	OLN 10 mg p.o. days 1-5 PAL 0,25 mg i.v. day 1 DEX 12 mg i.v. day 1	N/A	N/A	Placebo: 17.2% OLN: 44% p = 0.002 (p < 0.05)	Somnolence, fatigue No SAE	
Tienchaiananda et al., 2019	n = 39; 27-67 yr received HEC	OLN 10 mg p.o. days 1-4 OND 8 mg i.v. day 1 DEX 20 mg i.v. day 1 DEX 10 mg p.o. days 1-4	Placebo: 10.5% OLN: 50.0% p = 0.008 (p < 0.05)	Placebo: 15.8% OLN: 35.0% p = 0.170	Placebo: 0,0% OLN: 30.0% p = 0.009 (p < 0.05)	Somnolence (p < 0.001) No SAE	
Hashimoto et al., 2020	n = 710; 22-75 yr received HEC	OLN 5 mg p.o days 1-4 DEX 12 mg i.v. or p.o. day 1 DEX 8 mg i.v. or p.o. days 2-4 PAL 0.75 mg i.v. day 1 NK1 receptor antagonist day 1-3	N/A	N/A	N/A	Constipation, hiccups, somnolence, insomnia, dizziness, dry mouth No SAE moderate emetogenic chemotherapy; N/A, not available;	

## Table 4: Patients Without Nausea With Olanzapine Compared With Placebo in The Acute, Delayed, and Overall Phase

5HT3, 5-hydroxytryptamine-3; APR, aprepitant; DEX, dexamethasone; FOS, fosaprepitant; HEC, highly emetogenic chemotherapy; i.v., intravenously; MEC, moderate emetogenic chemotherapy; N/A, not available; NK1, neurokinin-1; OLN, olanzapine; OND, ondansetron; p.o., orally; PAL, palonosetron; SAE, serious adverse effect.

Author	Population	Antiemetic Regimen	Complete Response			Safety
			Acute	Delayed	Overall	
Shumway et al., 2009	n = 17; 24-71  yr received HEC	OLN 10 mg p.o. days 1-4 PAL 0,25 mg i.v day 1	APR: 44.0% OLN: 75.0%	APR: 55.6% OLN: 62.5%	N/A	Drowsiness
		DEX 12 mg i.v. day 1 DEX 4 mg bid p.o days 2-4				No SAE
Navari et al., 2011	n = 241; 39-81 yr received HEC	OLN 10 mg p.o. days 1-4 PAL 0,25 mg i.v. day 1 DEX 20 mg i.v. day 1	APR: 87.0% OLN: 97.0% p > 0.05	APR: 73.0% OLN: 77.0% p > 0.05	APR: 73.0% OLN: 77.0% p > 0.05	Sedation, feeling drowsy (not significant, $p > 0.05$ )
Shumway et al., 2015	n = 19; median 54/61 yr received HEC	OLN 5 mg p.o. days -1 to -2 OLN 10 mg p.o. days 1-4 DEX 12 mg i.v. day 1 DEX 4 mg bid p.o. days 2-4 PAL 0,25 mg i.v. day 1	APR: 33.3% OLN: 62.5%	APR: 55.6% OLN: 66.7%	N/A	No SAE Drowsiness No SAE
Babu et al., 2016	n = 100; average 43,3/44,7 yr received HEC	OLN 10 mg p.o. day 1 OLN 5 mg bid p.o days 2-4 PAL 0,25 mg i.v day 1 DEX 20 mg i.v. day 1 DEX 4 mg bid p.o. days 2-4	APR: 86.0% OLN: 84.0% p > 0.05	APR: 86.0% OLN: 88.0% p > 0.05	APR: 80.0% OLN: 78.0% p > 0.05	Sedation, drowsiness, fatigue, dizziness (not significant, p > 0.05) No SAE
Navari et al., 2016	n = 101; 52-76 yr received HEC and radiotherapy	OLN 10 mg p.o. days 1-4 PAL 0,25 mg i.v. day 1 DEX 20 mg i.v. day 1	FOS: 84.0% OLN: 88.0% p > 0.01	FOS: 74.0% OLN: 76.0% p > 0.01	FOS: 74.0% OLN: 76.0% p > 0.01	Sedation, drowsiness (significant, $p < 0.01$ ), weight gain, fatigue (not significant, $p > 0.01$ )
Trifilio et al., 2017	n = 117; 42-74 yr received HEC	OLN 5 mg bid p.o. days 1-5 OND 16 mg i.v. day 1 MP 125 mg day -1 DEX 10 mg day 0 DEX 4 mg bid days +1 to +2	APR: 59.0% OLN: 81.0% p = 0.0267 FOS: 75.0% OLN: 81.0% p = 0.473	APR: 35.0% OLN: 66.0% p = 0.0043 FOS: 35.0% OLN: 66.0% p = 0.251	N/A	Sedation, orthostatic hypotension, fatigue, extrapyramidal No SAE

#### Table 5: Complete Response With Olanzapine Compared With Nk1-Receptor Antagonists In The Acute, Delayed, and Overall Phase

APR, aprepitant; bid, twice a day; DEX, dexamethasone; FOS, fosaprepitant; HEC, highly emetogenic chemotherapy; i.v, intravenously; MP, methylprednisolone; N/A, not available; OLN, olanzapine; p.o, orally; PAL, palonosetron; SAE, serious adverse effect.

Author	Population	Antiemetic Regimen		Patients with Naus	ea	Safety	
	_		Acute	Delayed	Overall		
Shumway et al., 2009	n = 17; 24-71 yr received HEC	OLN 10 mg p.o. days 1-4 PAL 0,25 mg i.v day 1 DEX 12 mg i.v. day 1 DEX 4 mg bid p.o days 2-4	APR: 44.4% OLN: 62.5%	APR: 66.7% OLN: 62.5%	N/A	Drowsiness No SAE	
Navari et al., 2011	n = 241; 39-81 yr received HEC	OLN 10 mg p.o. days 1-4 PAL 0,25 mg i.v. day 1 DEX 20 mg i.v. day 1	APR: 87.0% OLN: 87.0% p > 0.05	APR: $38.0\%$ OLN: $69.0\%$ $p \le 0.01$	APR: $38.0\%$ OLN: $69.0\%$ $p \le 0.01$	Sedation, feeling drowsy (not significant, p > 0.05) No SAE	
Shumway et al., 2015	n = 19; median 54/61 yr received HEC	OLN 5 mg p.o. days -1 to -2 OLN 10 mg p.o. days 1-4 DEX 12 mg i.v. day 1 DEX 4 mg bid p.o. days 2-4 PAL 0,25 mg i.v. day 1	N/A	N/A	N/A	Drowsiness No SAE	
Babu et al., 2016	n = 100; average 43,3/44,7 yr received HEC	OLN 10 mg p.o. day 1 OLN 5 mg bid p.o days 2-4 PAL 0,25 mg i.v day 1 DEX 20 mg i.v. day 1 DEX 4 mg bid p.o. days 2-4	APR: 88.0% OLN: 84.0% p > 0.05	APR: 84.0% OLN: 88.0% p > 0.05	APR: 84.0% OLN: 84.0% p > 0.05	Sedation, drowsiness, fatigue, dizziness (not significant, p > 0.05) No SAE	
Navari et al., 2016	n = 101; 52-76 yr received HEC and radiotherapy	OLN 10 mg p.o. days 1-4 PAL 0,25 mg i.v. day 1 DEX 20 mg i.v. day 1	FOS: 78.0% OLN: 86.0% p > 0.01	FOS: 40.0% OLN: 71.0% p < 0.01	FOS: 40.0% OLN: 71.0% p < 0.01	Sedation, drowsiness (significant, $p < 0.01$ ), weight gain, fatigue (not significant, $p > 0.01$ )	
Trifilio et al., 2017	n = 117; 42-74 yr received HEC	OLN 5 mg bid p.o. days 1-5 OND 16 mg i.v. day 1 MP 125 mg day -1 DEX 10 mg day 0 DEX 4 mg bid days +1 to +2	APR: 65.0% OLN: 98.0% p < 0.0001 FOS: 80.0% OLN: 98% p = 0.0318	APR: 37.0% OLN: 75.0% p = 0.0004 FOS: 55.0% OLN: 75.0% p = 0.1519	N/A	Sedation, orthostatic hypotension, fatigue, extrapyramidal No SAE	

#### Table 6: Patients Without Nausea With Olanzapine Compared With Nk1-Receptor Antagonists in The Acute, Delayed, and Overall Phase

APR, aprepitant; bid, twice a day; DEX, dexamethasone; FOS, fosaprepitant; HEC, highly emetogenic chemotherapy; i.v, intravenously; MP, methylprednisolone; N/A, not available; OLN, olanzapine; p.o, orally; PAL, palonosetron; SAE, serious adverse effect.